

## Let's Observe Jupiter and the stars around it!

Observation & Sketch

Galileo Galilei was an Italian scientist. He was the first person who observed Jupiter using his small hand-made telescope in 1610 and made a great discovery. What did he found? Let's experience his surprise by recreating his observations by yourself.

Name		
Address		
Age		
7 tgc		

At first, use the eyepiece of 25x for observing Jupiter and its moons together. Then use the eyepiece of 50x for detail observation of Jupiter.

*	* 0	*	
---	-----	---	--

↑A hand written copy of a sketch of Jupiter made by Galileo Galilei on January 7, 1610.

First observation	Date	A	Aperture of telescope	cm
weather:	Site		Magnification	X
*The ma	agnification of	a telescope can be calculated as follows. "Focal leng	gth of telescope ÷ focal leng	th of eye piece"
Second observation	Date		Aperture of telescope	cm
weather:	Site		Magnification	X

## Observation & Sketch

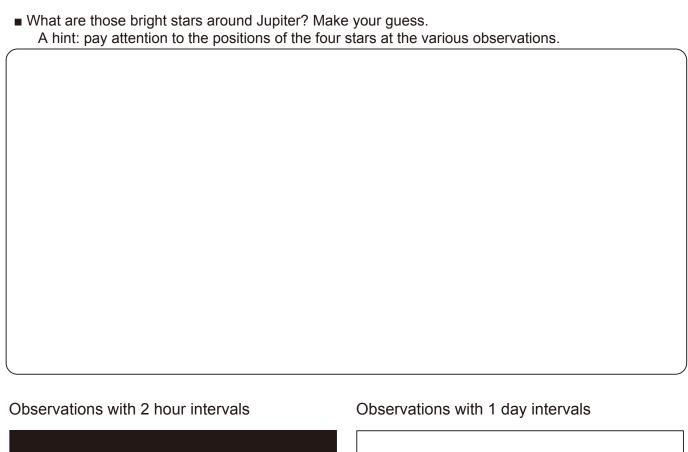
"You are Galileo!" Project Let's Observe Jupiter and the stars around it!

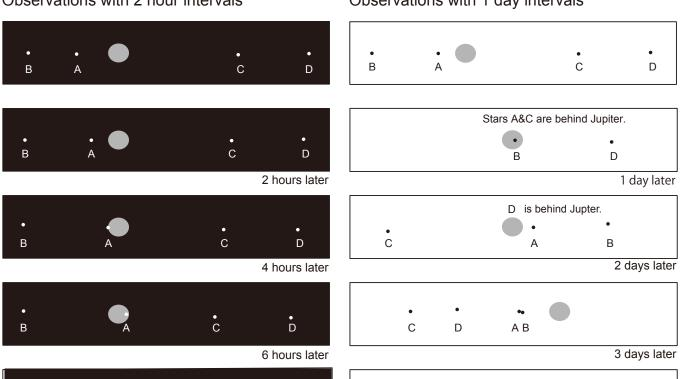
Third observation	Date	Aperture of telescope	cm
weather:	Site	Magnification	X
Fourth observation	Date	Aperture of telescope	cm
weather:	Site	Magnification	X
■ Describe your obse	rvations of Jupiter and note anything peculiar you	ı found.	



## Let's Observe Jupiter and the Stars Around It!

	Post Observation workshee
Nama	





D

• D

8 hours later

© "You are Galileo!" Project

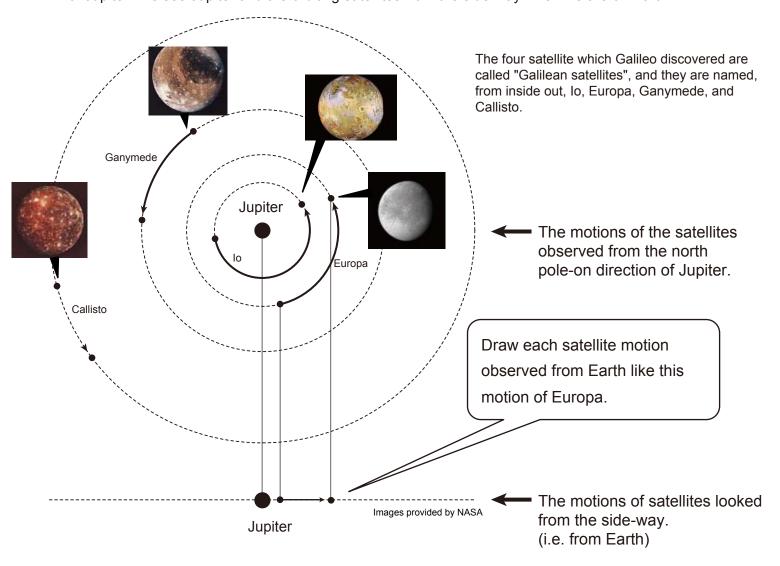
Α

4 days later

ВС

■ Celestial objects that orbit planets are called "satellites". For example, the Moon is the satellite of Earth.

Below is a schematic view of the motions of the satellites observed from the north pole-on direction of Jupiter. We see Jupiter and the orbiting satellites from the side-way when we are on Earth.



■ Summarize what you found out, what you want to know more, and what you want to examine in the future.

Did you find what Galileo did? You are the little Galileo!

## **★**Post Observation Study—Memo—

About 400 years ago, the telescope which Galileo Galilei made and used his observations had a very narrow field of view. That situation can be experienced with this assembly telescope. By comparing the field of views of the 25x, 50x eyepieces with that of the Galileo's eyepiece, you notice that the field of view of the Galileo's telescope was really narrow. And you will notice that the image becomes erect from the inverted image. In this respect, the Galileo's telescope is suitable for observations of ground scenery. It would be nice to compare the scenery through the 25x, 50x eyepieces with that of the Galileo's eyepiece in a daytime. Although you may easily imagine difficulties of Galileo Galilei who continued observing celestial objects through the narrow field of view, the telescope could be a miracle tool for observations of celestial objects, compared with naked eye.