© "You are Galileo!" Project



In 1609, the Italian scientist Galileo Galilei became the first person to make astronomical observations using a telescope. A year later he made a great discovery while observing Saturn. What did he find?

Let's experience his surprise by recreating his observations using our telescope.

# Let's observe Saturn

Observation & Sketch

				Address		
Let's ob	serve a	nd draw ske	tches of Sat	urn and other stars (ex	cept for the Moon and th	ne Planets)
Гуор		Date &	Time	0 Month 4 Day 30	Aperture of Telescope	4 cm
Exam	•	Site	Tok	yo, JAPAN	Magnification *	35 x
weather:	Clear	*Magnification			Focal length of telescope ÷ Focal le	
		Date &	<del>-</del>			
weather:		Site			Magnification *	X
	Ske	etch of Satu	ırn		Sketch of other stars (other than the Moon and the Planets)	5
			a other store			
How is	Saturn d	different fron	Totrier stars	? Write down what you	u have noticed.	
		Set Time	Totrier stars	? Write down what you		•
Saturn T	ransit &	Set Time	sit Set	,		
Saturn T	ransit & Date June 1	Set Time Rise Trans 15:02 20:57	sit Set 7 02:55	,		
<b>Saturn T</b> Jlaanbaatar	Tansit & Date June 1 July 1	Set Time  Rise Trans 15:02 20:57 13:05 18:59	sit Set 7 02:55 9 00:57	,		<u> </u>
<b>Saturn T</b> Jlaanbaatar	Transit & Date June 1 July 1 June 1	Rise Trans 15:02 20:57 13:05 18:59 16:03 21:58	sit Set 7 02:55 9 00:57 8 03:56	,	/irgo.	· .
	Tansit & Date June 1 July 1	Set Time  Rise Trans 15:02 20:57 13:05 18:59	sit Set 7 02:55 9 00:57 8 03:56 0 01:58	,		· .



Name

In 1609, the Italian scientist Galileo Galilei became the first person to make astronomical observations using a telescope. A year later he made a great discovery while observing Saturn. What did he find?

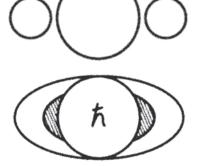
Let's experience his surprise by recreating his observations using our telescope.

## Let's observe Saturn

Post Observation Study


What are those objects attaching to Saturn?  Make your guess by referring to your sketches and the figures below.							

Address




Above: A copy of the sketch of Saturn drawn by Galileo in 1610.

Below: A copy of Galileo's sketch of Saturn published in The Assayer of 1623.



A copy of the sketches of Saturn drawn by 17th century scientists after Galileo' s work.



A copy of the figure of Saturn predicted by Huygens of the Netherlands.

In 1659, Huygens revealed the true identity of those objects attaching to Saturn.

Saturn ha	as
-----------	----




### **Post Observation Study**

# Let's observe Saturn

#### Saturn has a beautiful ring system!

There is a beautiful ring system around Saturn. The rings are considered to consist of rocky debris and ice particles. The ring system has a very small thickness of less than 100 m, while its diameter is as much as 300,000 km.

Look at the images below. The ring system of Saturn changes its apparent inclination through the years. How come?



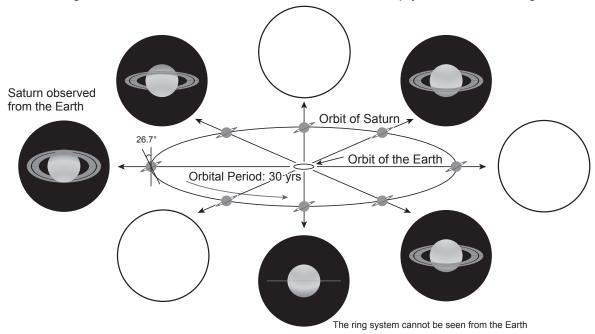
Photos taken by Takeshi Hirano



As in the diagram below, Saturn is tilted 26.7 degrees to its orbital plane and completes its circle around the Sun, a revolution, about every 30 years inclining to the same direction. It causes different apparent inclinations of the ring system of Saturn through years. This is probably one of the reasons why the sketches of the ring system of Saturn drawn by 17th century scientists have all different shapes.

The ring system of Saturn is so thin that it cannot be observed from the Earth when the Earth lines up to view the ring system edge-on, and when the Sun shines upon it from the side. This phenomenon occurs about every 15 years, that is, a half of the revolution period of Saturn. In August 2009, the ring system of Saturn disappeared from our view. However it will not be an appropriate time for the observation because the apparent position of Saturn is close to the Sun around this time. The next time it disappears from our view is in 2025.

Let's draw figures of Saturn observed from the Earth in the empty circles of the diagram below.



Write down what you learned from this observation, what you want to know more about and what you want to examine in the future.